

GIIGNL ANNUAL REPORT 2017 HOW IS THE GLOBAL LNG MAP CHANGING?

FLAME: The Global LNG Summit – May 8, 2017

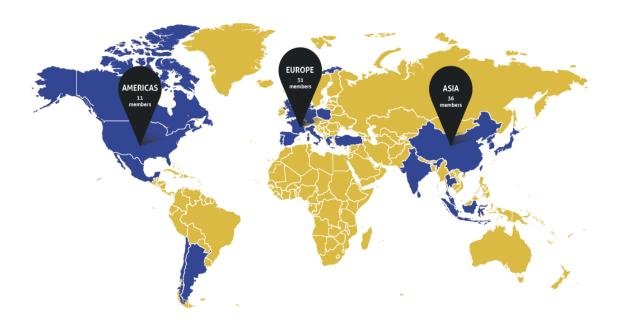




GIIGNL members as of the end of 2016

- **78** members, **25** countries
- 11 in the Americas
- ❖ 31 in Europe
- ❖ 36 in Asia


New 2016 members: Excelerate Energy, Gazprom Marketing & Trading and ENN





Summary

- ***** KEY LNG MILESTONES IN 2016
- GLOBAL LNG IMPORTS
- **❖** GLOBAL LNG SUPPLY
- LNG SPOT AND SHORT-TERM MARKET





Key 2016 Milestones

- SHELL & BG MERGER EFFECTIVE
- ❖ START-UP OF EXPORTS FROM THE US GOM
- ❖ FIRST FLNGS ACHIEVE MAJOR BREAKTHROUGHS
- **ONLY 2** FINAL INVESTMENT DECISIONS
- FIRST LNG CARRIER THROUGH EXPANDED
 PANAMA CANAL
- ❖ 90 000 CARGOES MARK IS GETTING CLOSER
- 4 NEW IMPORTING COUNTRIES
- IMO SULPHUR CAP BY 2020











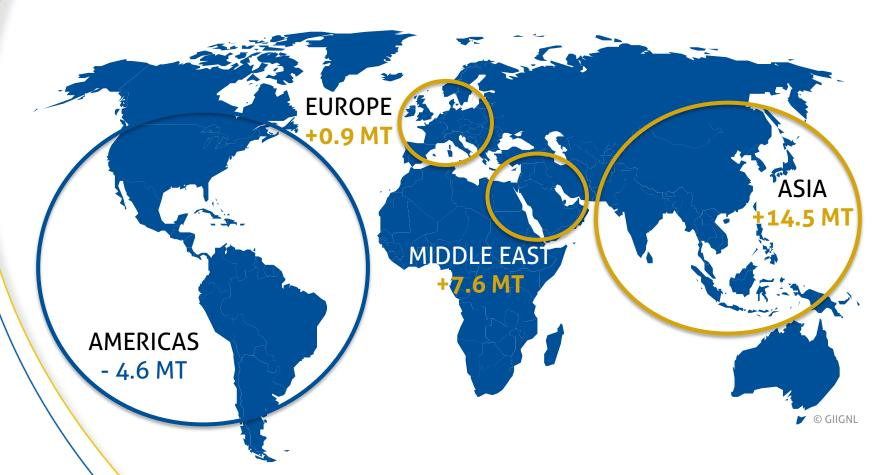




Global LNG imports: 2016/2015 YoY

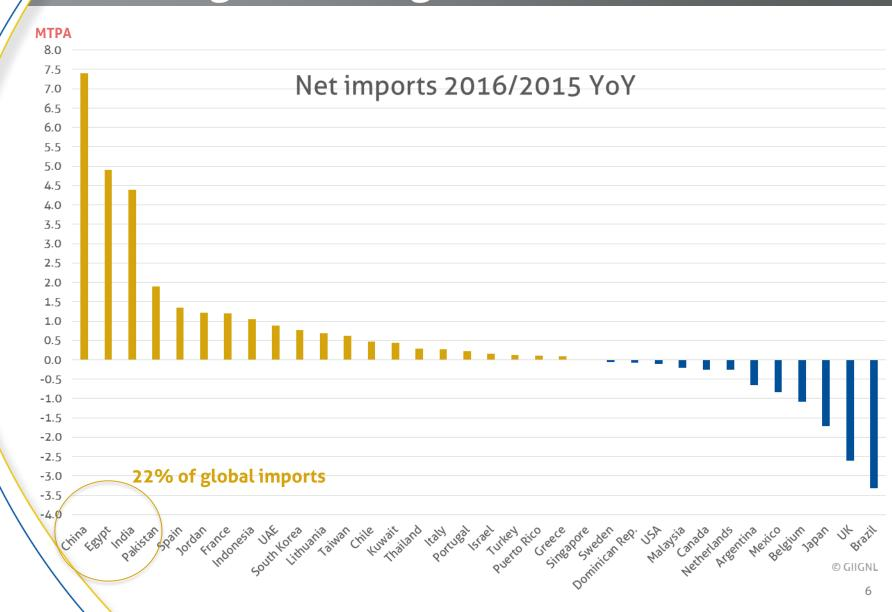
245.2 MT (2015)

263.6 MT (2016)





China, India and emerging importers driving demand growth





Global LNG Supply: 2016/2015 YoY

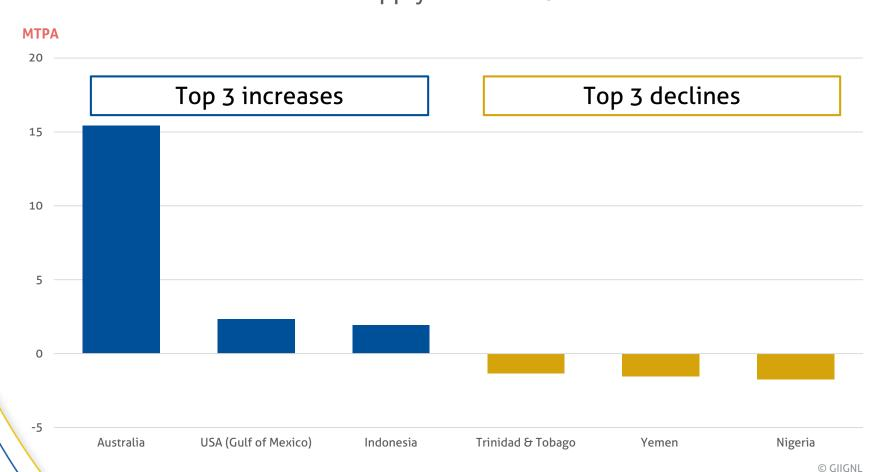
+18 MT of new supply





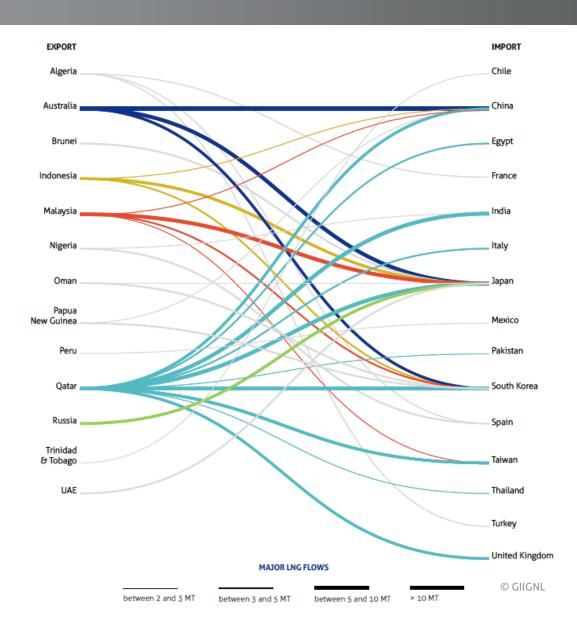
Supply growth slowly ramping-up







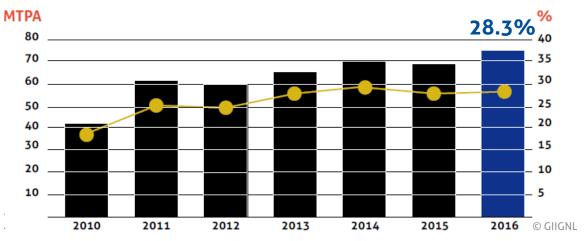
Towards a more flexible market? (1/2)





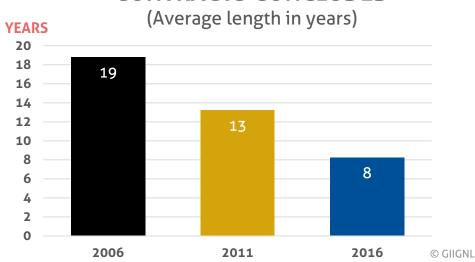
Towards a more flexible market? (2/2)

SPOT & SHORT-TERM* VS TOTAL LNG TRADE



^{*} Short-term trade denotes trades under contracts of a duration of 4 years or less.

CONTRACTS CONCLUDED





Conclusion

- LNG MARKETS INCREASINGLY FRAGMENTED
- **❖ NEW** PLAYERS
- ❖ EMERGING DEMAND ABSORBING NEW SUPPLY QUICKLY
- CHINA AND INDIA IN THE LEAD ROLE
- PLAYERS REQUIRING FLEXIBLE
 NEW SUPPLY TO MEET
 NEW DEMAND





Thank you for your attention

central-office@giignl.org





